

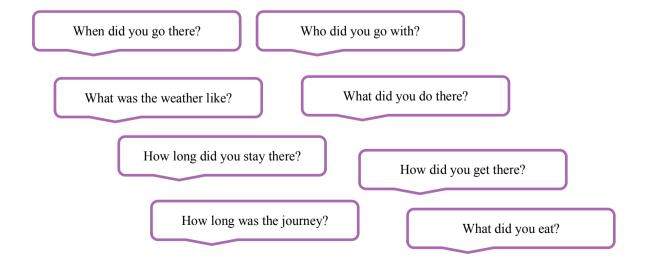
# Activity 3: Talking about an event in a photo

## Hand out: Talking about an event in a photo

### Activity A

You went on a trip to the seaside <u>last weekend</u>. You are showing your friends the picture below and they want to know more about it. Answer their questions.







#### Activity B

You are discussing plans for <u>next weekend</u> with your friend. Match the questions and the answers.

- 1. I am going away at the weekend.
- 2. We are going by train.
- 3. With my family my son and my daughter. My son loves the seaside.
- 4. We are going to have a picnic on the beach. My children are going to play in the sand.
- 5. I am going to the seaside.
- 6. It's not a long journey. It only takes about an hour.
- 7. No, I'm not. It's too cold.
- 8. It's about £30 for the family.

- A. Who are you going with?
- B. Are you going to swim?
- C. Really? Where are you going?

**Teacher Support Pack** 

Skills for Life - Entry 2

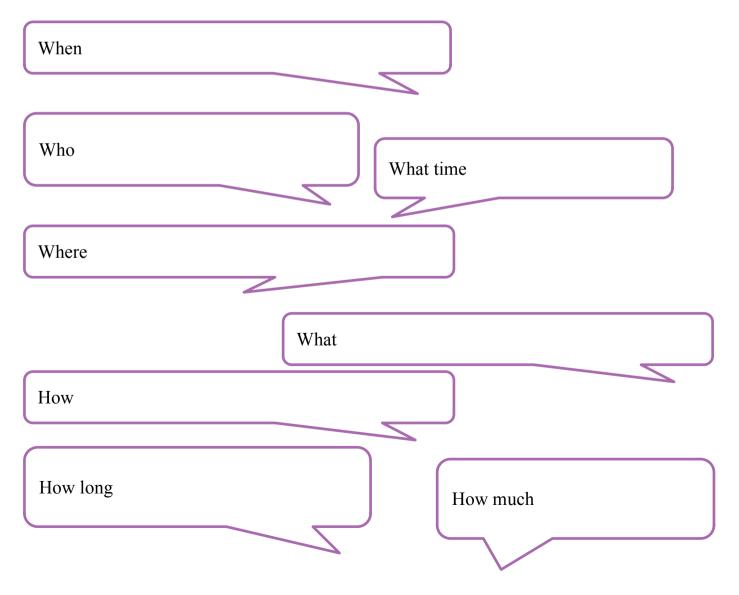
- D. How are you going to get there?
- E. Sounds good. Have a great time.
- F. That's great. What are you going to do there?
- G. You're right. That's not long. How much does the ticket cost?
- H. How long does it take?



### Activity C


Your friend is showing you a photo and says: 'I am going to the seaside next weekend.' What questions can you ask your friend. Use the speech bubbles below to write full questions.







Add two more questions below.



With your friend, practise asking and answering questions about the trip to the seaside.